MYERS


"The biggest innovations of the twenty-first century will be the intersection of biology and technology. A new era is beginning." So the Apple luminary Steve Jobs told his biographer, Walter Isaacson. Bio Design—featuring fabric grown from food waste, self-healing concrete, leaves that glow in the dark, and DNA that stores data—explores a future closer than we think.













BIO DESIGN

Nature • Science • Creativity

WILLIAM MYERS

Foreword by PAOLA ANTONELLI

with 467 illustrations, 436 color

THE MUSEUM OF MODERN ART, NEW YORK

To my teachers, especially Celeste Topazio, Lisa Farber, Michael Rosenfeld, and Alice Twemlow

William Myers lives in New York, where he teaches and writes about the history of architecture and design. He has written for *Domus, Metropolis, Architect's Newspaper, Next American City,* and the Pentagram design consultancy. William has also worked in a variety of roles for The Museum of Modern Art, the Solomon R. Guggenheim Museum, and the Smithsonian's Cooper-Hewitt, National Design Museum. He is a graduate of the Design Criticism MFA program at the School of Visual Arts in New York.

Occasionally project profiles are contributed by Barbara Eldredge and Andrew Gardner. Barbara is a design writer and researcher based in New York. She is a graduate of SVA's Design Criticism MFA program, and her work has been featured in *Metropolis*, core77.com, and flavorwire.com. Andrew Gardner is a writer living in New York. Barbara contributes text on pages 162, 211, and 226, while Andrew contributes text on pages 147 and 172.

Published in the United States and Canada by The Museum of Modern Art 11 W. 53 Street, New York, NY, 10019 by arrangement with Thames & Hudson Ltd, London www.MoMA.org

Bio Design copyright © 2012 Thames & Hudson Ltd, London

Text copyright © 2012 William Myers

Foreword text copyright © 2012 Paola Antonelli Designed by The Studio of Williamson Curran

All Rights Reserved. No part of this publication may be reproduced or transmitted in any form or by any means, electronic or mechanical, including photocopy, recording or any other information storage and retrieval system, without prior permission in writing from the publisher.

ISBN 978-0-87070-844-2 Library of Congress Control Number: 2012940332

Distributed in the United States and Canada by ARTBOOK | D.A.P. 155 Sixth Avenue, 2nd Floor, New York, NY 10013 www.artbook.com

Printed and bound in China by Toppan Leefung

On the front cover: Objectivity. Images courtesy of Dr Eshel Ben-Jacob

On the back cover: (top left to top right) Carnivorous Domestic Entertainment Robots. © Marcus Gaab Studio BioCouture. © BioCouture 2011 Blood Lamp. Image courtesy of Mike Thompson Lung-on-a-Chip. Image courtesy of the Wyss Institute for Biologically Inspired Engineering at Harvard University

(below left to below right) Exploring The Invisible. Image courtesy of Anne Brodie Dune. Image courtesy of the architect

Carnivorous Domestic Entertainment Robots. Image courtesy of the designers

Future Venice. Image courtesy of Rachel Armstrong

The quotation on the back cover is taken from *Steve Jobs* by Walter Isaacson, published by Little, Brown in 2011.

Frontispiece: Algaerium. Image Courtesy of Marin Sawa

VITAL DESIGN Paola Antonelli		
THE HYBRID FRONTIER		
BEYOND BIOMIMICRY		
CHAPTER 1	CHAPTER 2	CHAPTER 3
THE ARCHITECTURAL HYBRID	ECOLOGICAL OBJECT ENGINEERING 74	EXPERIMENTA FUNCTIONS
Living Structures and New Ecological Integrations	Replacing Industrial and Mechanical Processes	Speculative Objects, Teaching Tools and Provocations
Living Structures and New Ecological	Replacing Industrial	Speculative Objects, Teaching Tools
Living Structures and New Ecological Integrations CHAPTER 4 DYNAMIC	Replacing Industrial and Mechanical Processes CHAPTER 5 PROFILING	Speculative Objects, Teaching Tools and Provocations
Living Structures and New Ecological Integrations CHAPTER 4 DYNAMIC	Replacing Industrial and Mechanical Processes CHAPTER 5 PROFILING PROGRAMS AND COLLABO- RATIONS	Speculative Objects, Teaching Tools and Provocations
Living Structures and New Ecological Integrations CHAPTER 4 DYNAMIC	Replacing Industrial and Mechanical Processes CHAPTER 5 PROFILING PROGRAMS	Speculative Objects, Teaching Tools and Provocations INTERVIEWS BIOGRAPHIES

VITAL DESIGN

Paola Antonelli

Design is not what it used to be. In schools and in studios, in corporations and in political institutions, designers are using their skills to tackle issues that were previously out of their bounds, from scientific visualization to interfaces, from sociological theories to possible applications and consequences of nanotechnology. They do so by teaming up for every case study with the right experts, who often seek designers' help in order to connect their theories with real people and the real world. In the late 1960s, Ettore Sottsass famously declared that design 'is a way of discussing society, politics, eroticism, food and even design. At the end, it is a way of building up a possible figurative utopia or metaphor about life.'1 Design is indeed about life and, at a time of accelerated technological evolution and dramatic political, environmental, demographic, and economical concerns, designers' presence guarantees that human beings are always kept at the center of the discussion.

Designers' fascination with science is today reciprocated by a generation of scientists who are eager to get their brains dirty with reality. As explored first in the 2008 exhibition 'Design and the Elastic Mind' at the Museum of Modern Art, New York (full disclosure: yours truly was the curator), these novel collaborations are often joyous contaminations in which scientists feel, even if just for a moment, liberated from the rigor of peer review and free to attempt

As reported in Peter Dormer, 'What is a designer?', Design Since 1945 (London: Thames & Hudson, 1993) p.10. It is, however, the experiments with biologists that have William Myers has collected an impressive variety and

intuitive leaps. Indeed, physicists, mathematicians, computer scientists, engineers, chemists, and bioethicists have leaped at the opportunity, their contribution encouraged and celebrated in a few centers of 'irradiation,' such as London's Royal College of Art Design Interactions program or Le Laboratoire, an idea incubator in Paris. The results (based on current research) have the lyrical and demonstrative power of art and the realistic possibilities of design. garnered the strongest momentum, and a new form of organic design is rapidly evolving—the biodesign that William Myers explores in detail in this volume. Biodesign harnesses living materials, whether they are cultured tissues or plants, and embodies the dream of organic design: watching objects grow and, after the first impulse, letting nature, the best among all engineers and architects, run its course. It goes without saying that when the materials of design are not plastics, wood, ceramics, or glass, but rather living beings or living tissues, the implications of every project reach far beyond the form/ function equation and any idea of comfort, modernity, or progress. Design transcends its traditional boundaries and aims straight at the core of the moral sphere, toying with our most deep-seated beliefs. In designers' ability to build scenarios and prototypes of behavior lies a power that they should protect and cherish, and that will become even more important in the future. number of case studies that involve organisms at all scales, from plants and animals to bacteria and cells, to be used as architectural, graphic, or interior elements. Architects working on wet buildings that adapt to changing environmental conditions and levels of occupancy, almost as if they were living organisms; designers concocting new diagnostic and therapeutic tools that rely on animals and plants; engineers devising new, self-healing construction materials. If our relationship with nature is broken, this book makes us hope that perhaps we will be able to fix it from within.

THE HYBRID FRONTIER

William Myers

This book presents an emerging and often radical approach to design that draws on biological tenets and even incorporates the use of living materials into structures, objects, and tools. Each chapter introduces a different theme, from designing for ecological integration to the use of speculative design and art as a teaching tool. Taken together, several of the projects profiled here reflect a pervasive shift in societal priorities, toward sustainable approaches to building and manufacturing. This unifying purpose is driving increased collaboration between designers and biologists-an essential ingredient in many of the projects-and offers thrilling new possibilities for design, art, and architecture. This volume brings together the most recent and representative examples of biodesign: a rapidly emerging approach observable in this collection of works from around the world.

Biodesign goes further than other biology-inspired approaches to design and fabrication. Unlike biomimicry, cradle to cradle, and the popular but frustratingly vague 'green design,' biodesign refers specifically to the incorporation of living organisms as essential components, enhancing the function of the finished work. It goes beyond mimicry to integration, dissolving boundaries and synthesizing new hybrid The structures, prototypes, and concepts chronicled As answers to these questions unfold over time, the space

typologies. The label is also used to highlight experiments that replace industrial or mechanical systems with biological processes. The final chapter ventures beyond functional or speculative design into the realm of fine art, presenting a range of recent work that incorporates living matter. here, including proposals that employ new technologies and impose principles observed only in nature, prompt several questions. What are the implications and likely outcomes of these speculative projects? Does the sum of these experiments, including an embrace of natural systems and collaboration with the life sciences, amount to a paradigm shift in design practice? If so, how does it compare with other field-changing shifts in the trajectory of technological developments, from industrialization to the invention of computers? for cross-disciplinary collaboration and creativity prompted by scientific research will only expand, propelled by global imperatives such as the urgency to develop and implement cleaner technologies and the rise of do-it-yourself 'homebrew' biology. This convergence of fields, as well as of the expert with the amateur, is ultimately necessary to support the ongoing effort to alleviate the negative impacts of the legacies of the Industrial Revolution. And it will lead to the reconception of the primary design principles of value generation, growth, and sustainability. This book sets out to accelerate this effort by highlighting achievements in, and new approaches to, design with biology, encouraging collaborations and providing historical context for this growing field in design.

BEYOND BIOMIMICRY



'It will be soft and hairy.' 1

Salvador Dalí on the future of architecture, in response to Le Corbusier

Designers face an unprecedented urgency to alter their methods and reprioritize their goals to address the accelerating degradation of the environment. This new pressure—intellectual, ethical, and regulatory-demands recognition of the fragility of nature and our responsibility to preserve it for future generations. Under such shifting and intensifying constraints, designers are beginning to go beyond emulation to harness processes observed in the living to the eventual design and creation of environmentally world, where systems achieve perfect economies of energy and materials. Within this pursuit, working to achieve enhanced ecological performance through integration with natural systems, designers are turning to biologists for their expertise and guidance. This contrasts markedly with the design approach that characterized the 20th century: the mechanization of functions in order to overpower, isolate, and control forces of nature, usually by utilizing advances in chemistry and physics. The examples explored here illustrate how this new approach-designing with biology-lends itself to collaborations with life scientists and foreshadows what kind of consilience, or is to endure. Examples of biodesign profiled here cooperation across fields, we can expect in the future.

The integration of life into design is not a magic bullet to solve these pressing issues. Nor will it be free from harmful missteps, deliberate misuses, or controversy. Dystopian visions of the future awash in biodesign gone awry are credible possibilities, and they are included in this book. Beyond growing structures with trees or integrating objects with algae bioreactors, biodesign includes the use of synthetic biology and thereby invites the danger of

disrupting natural ecosystems. These technologies will be wielded by people-the same biased and frail creatures who designed the world into a desperate mess in the first place. But the potential benefits, and the need to reform current practices toward an approach more in tune with biological systems. far outweigh these risks. Ultimately, design's embrace of nature—even coupled with the inevitable hubris that we can redesign and outdo it—is long overdue and the most promising way forward.

The focus of cross-disciplinary collaborations and their outcomes will, as always, depend on societal priorities and an array of market signals. Today there is a notable absence of the kind of regulation or system of incentives and disincentives that might lead remedial or zero-carbon objects and structures. The use of taxes and subsidies to spark such changes, for example, is still in its infancy. While Germany and Norway have made early and effective steps with policies that prioritize ecologically effective design, most of the industrialized world lags behind, especially the United States, where even the legitimacy of the federal agency to protect the environment is vulgarly challenged in political discourse.

Yet the costs of carbon emissions and climate change mount, and they will need to be addressed if a modern way of life, as we've come to know it, anticipate this change: an accounting for, and eventual minimization of, what economists call negative externalities to the environment-the degradation of the air, soil, water, and life that does not figure into the end cost of manufacturing and building today. Only under new and sensibly designed constraints, such as a carbon tax on manufacturing, or incentives, such as a subsidy for structures that promote biodiversity, would projects such as 'Fab Tree Hab' (page 58) or 'BioConcrete' (page 80) become scalable.





ABOVE Researchers at Delft University of Technology have developed BioConcrete, which is embedded with limestone-making microorganisms

that allow the material to repair itself.

ABOVE

A modular system of algae-filled tubes absorbs solar energy for electricity generation and shades interior spaces in Process Zero. a proposed retrofit for a General Services Administration building in Los Angeles (page 52).

The imitation of nature in the design of objects and structures is an old phenomenon, recalling stylistic developments such as iron-enabled Art Nouveau in the 19th century through to the more recent titanium-clad fish shapes in the computeraided designs of architect Frank Gehry. Yet this design approach is form driven and offers only a superficial likeness to the natural world for decorative, symbolic, or metaphorical effect. Design that sets out to deliberately achieve the gualities that actually generate these forms-adaptability, efficiency, and interdependence—is infinitely more complex, demanding the observational tools and experimental methods of the life sciences. The effort to master this complexity is well under way; it's been more than 30 years since scientists first altered a bacterium's DNA so that it could serve as a tiny factory producing an inexpensive and reliable source of human insulin.² At the beginning of the 21st century, the DNA-modifying techniques to reproduce such a feat and reconfigure the activity of a cell have become widely accessible. We have even reached the milestone of synthesizing an entirely artificial



DNA molecule that has successfully replicated and formed new cells.³ The affordability of the basic tools of biotechnology has put them within reach of engineers and designers who may now consider basic life forms as potential fabrication and formgiving mechanisms. Indeed, that is precisely the intention of architects such as David Benjamin, who is teaching and practicing how to wield life as a design tool and insists that 'This is the century of biology.'

In the 19th century the combination of standardization of measurements, the Bessemer steel-making process, and the steam engine converged to enable the Industrial Revolution, answering the call of democratic, capitalistic nation-states seeking market growth. Facilitating this development was the increasing guality and plummeting price of steel, which rapidly fell from \$170 per ton in 1867 to \$14 per ton before the end of the century.⁵ Similarly, and following what has become known as Moore's Law, the computing power of microchips has roughly doubled every two years since the 1990s. This phenomenon, amplified by the rise of the Internet and the worldwide adoption

of standards like HTML, has supported a Digital Revolution.⁶ Computer technology exponentially spread and intensified the practices and effects of the Industrial Revolution, and they addressed the demands of a rapidly globalizing economy. These demands include pressure to compete in foreign markets, to coordinate increasingly complex supply chains, and to achieve continual economic expansion through productivity gains. In fulfilling these needs, digital technology lubricates the gears of civilization as we know it, supporting economic growth and maintaining relatively low unemployment and stable governments across most of the developed world.

In the first decade of the 21st century and beyond, the forces that prompted industrialization and digitization persist, but a new, more urgent, and arguably longer-term need has arisen that calls for a new revolution—the requirement for ecologically sound practices in design that guide scarce resource management, particularly in manufacturing and building. Abundant evidence makes plain that the pace of world economic development in its current form, relying on the rapid consumption of natural resources (including fossil fuels), cannot be maintained.⁷ The scale and scope of human activity and projected changes in climate, economic demand, urbanization, and access to resources over the next several decades will necessitate new standards of energy efficiency, waste elimination, and biodiversity protection.

Models that meet such rigorous demands have been found only in nature, the emulation of which is now moving beyond stylistic choice to survival necessity. Driven by research in the life sciences, the mechanisms of natural systems—from swamps to unicellular yeasts-are quickly being decoded, analyzed, and understood. The architectural program of many of these systems is DNA, the sequencing and synthesis of which are quickly becoming financially viable, following what has become known as the Carlson Curve: the costs of sequencing and synthesizing base pairs of DNA have fallen dramatically over the last 10 years, just as steel and computing power became inexpensive commodities in previous centuries.⁸ The possibilities arising from this new accessibility of the basic ingredient of living systems will surely multiply, particularly given the pace of capital investment and the proliferation of entrepreneurial ventures poised to exploit its potential. Although these technologies are still new and require much more research before they can easily be applied to complex organisms, the pace of investment and growth is significant: more than 2 percent of United States GDP is now attributable to products that rely on genetic modification.⁹ As the expertise to manipulate and wield the machinery of life spreads, it will impact numerous fields and lead to several collaborations: biodesign, as I have defined it, is an opportunity that designers will not miss and that is already attracting tinkerers of all stripes.

As it often does, art illuminated the path forward. Bioart of the last decade, including works by Eduardo Kac, such as the living, glowing 'GFP Bunny' in 2000 and the numerous projects that have emerged from



ABOVE

ABOVE

SymbioticA, foreshadowed the now burgeoning do-it-yourself biology (DIY bio) movement. Facilitated by the availability of inexpensive equipment and emboldened by like-minded enthusiasts through instant communication over the web, amateur biologists are now creating transgenic organisms and even inventing novel equipment on their own. These new creators, some of them with design experience, also follow in the footsteps of tech entrepreneurs working out of garages in California in the 1970s and 1980s, and they bring an ethos of independence that is unlinked from the agendas or conventions of universities and corporations.

PHYSICAL SCIENCE TO LIFE SCIENCE: A HISTORY OF NATURE IN DESIGN

'The Stone Age did not end because humans ran out of stones. It ended because it was time for a re-think about how we live.'10

Architect William McDonough

The desire to follow nature, to adhere to its underlying forms in the pursuit of harmony, can be traced back to antiquity, to the writings of Vitruvius, as well as to Goethe's work on morphology and the Romantic notion that certain truths were observable in nature and unknowable to reason. The close examination and formal mimicry of nature by designers reached a height in the late 19th century, in the Art Nouveau style in France and in its iterations across Europe, coinciding with the work of naturalists and pioneers of biology, like Ernst Haeckel, who meticulously described, named, and illustrated thousands of new



Art Nouveau attempted to mimic natural forms

around the world. The Hôtel Tassel in Brussels


completed in 1894 for the scientist Émile Tassel

displaced by industrialization. The movement

emerged in France but then spread swiftly

is a masterwork of Victor Horta, and it was

SymbioticA is a pioneering research laboratory at the University of Western Australia that enables artists and researchers to engage in wet biology practices. It hosts residents, workshops, and symposia to support the exploration as well as the critical evaluation of scientific developments.



ABOVE

Illustrations of shells from a variety of gastropod mollusks, reproduced from Ernst Haeckel's influential Kunstformen der Natur ('Artforms of Nature'), which was published in 1904.



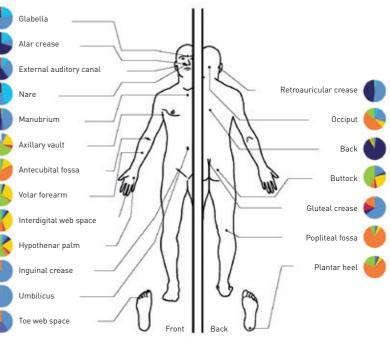
ABOVE

BioBE Center researchers at the University of Oregon at Eugene are working to map the microbiome (microorganism population) of the built environment, collecting samples from a variety of spaces and analyzing how these different groups impact human health.

Hypothenar palm Plantar hee nguinal crease Toe web space species. Shortly thereafter in On Growth and Form processes can be designed to resemble ecosystems (1917), D'Arcy Thompson described numerous links wherein every waste product becomes a raw material among biological form, physics, and mechanics, and for another process. This idea was explored further, highlighted how optimization was frequently achieved with a naturalist view, by Janine Benyus in her seminal in nature. This also coincided with the First World book Biomimicry: Innovation Inspired by Nature (1997). War, and the rapid rise of mechanized industry as and her continuing work through the Biomimicry Guild and Institute. Following similar principles, in a dominant feature of economic, aesthetic, and Cradle to Cradle: Remaking the Way We Make Things political life in Europe and the United States. Interest in nature as a model or tool for design (2002), architect William McDonough and chemist remained a consistent, if minor, current in architecture Michael Braungart retold the history of Western of the early 20th century. This was particularly so in architecture and industrial design to highlight their the work of figures such as Frank Lloyd Wright, Alvar inherently destructive relationship with the people and Aalto, and even Mies van der Rohe, for their focus on environments from which they had risen. These authors integration of indoor and outdoor spaces, use of natural also demonstrated the sort of cross-disciplinary materials, expression of structure, and consideration partnership necessary to connect scientific research of architecture as a component of a larger whole—at and rigor to industrial and building technologies for least its immediate built surroundings. The idea of improved ecological performance. In a sense, they emulating nature on a larger scale emerged decades symbolized a return to the type of consilience that later in post-war Japan, articulated by the built characterized the sciences and applied arts from the and theoretical megastructures of the Metabolist Renaissance, when leading artists and architects were also scientists, until about the 18th century, movement that embraced impermanence, citing the fluctuations of nature as a logical guiding principle when the effects of the Scientific Revolution took hold for buildings and cities, which themselves undergo and led to dramatically specialized fields of study. massive transformations that can be considered in Today, this rift between fields is narrowing terms of cycles, including destruction and rebirth. by necessity. We recognize that designers do not The more familiar contemporary understanding of simply create things like teapots and office towers the built environment and industrial manufacturing as but instead act as initiators of systems of resource systems affecting their natural surroundings matured collecting, labor application, manufacturing, in the wake of the environmental movement and the marketing, distribution, consumption, and disposal. energy crisis of the 1960s and 1970s, as expressed These activities, all oversimplified by the tendency through the works of Richard Buckminster Fuller. to consider the object as an end in itself, present a Rachel Carson, and Victor Papanek.¹¹ Perhaps the uniquely complex set of problems and support the best representation of the ideas they espoused is the assertion that from an ecological standpoint, there concept of industrial ecology, explained first and with are no such things as things: there are only systems. cogent precision in 1989 by Robert Frosch and Nicholas This realization mirrors new research in biomedicine that suggests the human body hosts approximately Electric.¹² Their thesis can be summarized: industrial ten foreign cells for every one of its own making. We

Gallopoulos, two scientists working for General

Nare

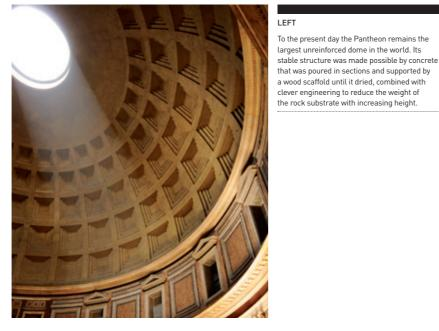


depend on all this microscopic life-trillions of cellsfor essential functions, like digestion and resistance to infection, making us all ecosystems in miniature.

The built environment is no different: as research by the BioBE Center (page 248) suggests, a better understanding of microbial life in indoor spaces—a vast and undiscovered realm we interface with all the time-may inform a probiotic design approach that reduces reliance on mechanical ventilation. These realizations arise in part from new access to the nanoscale, the ability to manipulate matter on the cellular and molecular levels. Just as standardization and manufacturing tolerances to the millimeter scale were crucial to the move from craft to the Industrial Revolution, as well as to the practices and goals of the Bauhaus school, the ability to change the inner functioning of a cell exponentially increases designers' reach, and is enabling a move from the industrial to the biotechnological. This in turn is becoming the medium of choice for a new Bauhaus school to emerge, perhaps in the form of the One Lab School for Urban Ecology (page 247).

This new access in scale also offers new vocabulary to the language of form, and may satisfy a larger need to bring the living world closer to our everyday lives. Perhaps in the recent past the mere mimicry of forms displaced by industrialization and globalization was sufficient as a symbol, but that time has past. In Complexity and Contradiction in Architecture (1966), which laid the intellectual foundation for postmodernism in architecture. Robert Venturi argued that the labored rectilinear style of the modernists was in fact a dishonest representation of functionalism and that both greater visual harmony and expression of function was achieved through formal conflict: shapes, lines, and textures that disrupt one another. Echoing that critique, one can see nature-inspired design and its iterations, often posturing under the banner of biomimicry as a labored style for its own sake that does not represent biodesign, for its intention strays from the example of the shift over time to biodesign, from priority of delivering enhanced ecological performance.

It is primarily by cooperation, communication, and debate that effective approaches to biodesign will be developed and implemented, and a legible formal language will emerge. As progress is made, however. and as designers and scientists work together more frequently, it's essential to recognize the challenges along with the opportunities. As shown in a recent study at the University of Cambridge, which examined such collaborations, obstacles often arise, such as disagreement about how to share intellectual property rights, a lack of shared vocabulary, and conflicting working styles and standards.¹³ These and other issues will be at the forefront as society acknowledges that the consumption of irreplaceable resources and the loss of biodiversity driven by economic activity cannot be sustained. Consequently, systems of nature and the biologists who work to understand them will be integral to new systems for designing and creating. Only this type of consilience might help to bring the material existence of artificial environments and objects into a sustainable harmony with nature, a state upon which everything ultimately depends.




THE EVOLVING GOALS AND DESIGN OF CONCRETE: A TRAJECTORY TOWARDS BIODESIGN

'Our objective is to use bio-based materials and processes for civil engineering to reduce environmental pressure.' 14

Henk Jonkers, Researcher and Instructor, Bio-based Geo- and Civil Engineering Program, Technology University of Delft

Concrete's 2,400-year history offers an insightful some of civilization's earliest structures to new



An early example of iron-reinforced concrete, the Lighthouse of Port Said was completed in

1869, just a week prior to the opening of the Suez Canal. The building was an important asset in facilitating global trade and had come under British imperial control by 1882.

11, 12, 13, 14, 15, 1

RIGHT

The emerging priority of ecological performance is expressed in the development of self-repairing concrete. Embedded microorganisms naturally seal cracks as soon as they form, extending the life of this ubiquitous material. The production of cement, the binding agent of concrete, is increasing rapidly and is responsible for more than 6 percent of anthropogenic carbor dioxide emissions. Any improvement in its performance should represent a significant reduction in construction's carbon footprint



methods of using bacteria as an ecological means of reinforcement. Concrete has served designers and engineers as the spine of infrastructure and the foundational material of structures since antiquity. First widely used in the 4th century BC, it was integral several hundred years and generated structures including domes, arches, and aqueducts—that still stand today.¹⁵ Soon after the fall of Rome, the formula for concrete, calling for particular proportions of calcium oxide, pulverized rock, clay, ash, and water. was lost for thirteen centuries. It is useful to pause for a moment to ponder how builders for so long looked at ancient monuments that bested their own engineering ability. This age without concrete ended with its rediscovery in 1756 in England, the precise

Approximately a century later, reinforced concrete was developed in France by François Coigent and was deployed to create several structural typologies that are common today.¹⁶ The utility and historical significance of the material is well illustrated by many of his projects, from the sea wall in Saint-Jean-de-Luz, to the lighthouse in Port Said, Egypt, and the Agueduc de La Vanne in Paris, All of these projects met infrastructure needs arising from the forces brought to bear by widespread industrialization and the rise of global capitalism in the form of colonialism: constructing ports to facilitate the movement of freight to support commerce, and infrastructure to facilitate rapid growth in urban populations. Similarly, the first structure in Britain to feature a reinforced concrete frame was a factory: a flourmill built in Swansea in 1897.¹⁷

With the benefit of centuries of hindsight, it is possible to see concrete's evolution-from its discovery, loss, and rediscovery to its current widespread use in reinforced form—as closely intertwined with the evolving needs and priorities of the societies that used it. In the centuries during which its formula was unknown, much building occurred, but the forces driving it apparently did not create a strong enough imperative for the material's

14



rediscovery to occur. The needs of an empire-roads, bridges, ports, barracks, and aqueducts-demanded such a material from the Roman builders who, through experimentation and discovery, found a way to deliver it. With the dissolution of the empire, to the Roman Architectural Revolution, which spanned the need for a material like concrete was likewise diminished, although many builders, mocked by the splendid monuments in their midst, would be in want of its formula.¹⁸ Similarly, one can see the needs of the industrial age to maximize land use-by means of factories, bridges, ports, and ever-taller buildings—as driving the deliberate search for a leap in material technology, one that was answered by iron and, eventually, steel-reinforced concrete

Today, a new and powerful need is emerging to reduce the environmental impact of human activities, time and place of the dawn of the Industrial Revolution. including building: use fewer materials and less energy, and consider the entire design life cycle, from conception through manufacture to disposal. Understood as part of the continuum of developments in material technology, this need introduces a new dimension to how performance is evaluated: the degree of sustainability. Design in the 21st century is expected to perform in new ways that take into account its impact on worldwide energy and material cycles. The effects of the rapid development of the global economy and the rising prosperity of hundreds of millions of peopleparticularly in India and China—are exacerbating scarcities of natural resources and demanding that systems of design, manufacture, and consumption evolve. The poor example set by the United States and Western Europe, in terms of environmental degradation and waste of material resources throughout the 19th and 20th centuries, simply cannot be followed by all the world's citizens, now numbering more than seven billion—the environment cannot endure it.¹⁹

> The urgency of this demand for material sustainability and ecological preservation grows even as the world recovers from an economic downturn. At current rates of production and consumption, carbon emissions would lead to an uninhabitable climate for much of the planet within 300 years.²⁰ Developing strategies to respond to this bleak outlook results

BEYOND BIOMIMICRY

in exercises such as considering how to build in a desert with precious few resources, as shown by the architect Magnus Larsson in his proposal 'Dune' (page 62), which would harness bacteria to build walls that halt the spread of the Sahara. Ultimately, the constraints of extreme environments force designers to examine and replicate life: the only resourcemanagement system that is known to function within conditions as harsh as those of a desert.

It is with such a view that a new type of concrete is being developed at Delft University of Technology in the Netherlands. There, Henk Jonkers has adopted the use of bacteria to create a living, self-healing concrete that might outlast, and be cheaper to maintain than, the conventional variety (page 80).²¹ The bacteria offer a means of reinforcement, infusing the material and lying dormant for years or decades until a crack appears. weakening the concrete, whether in a road or structural meaning, biodesign pioneers collaborate with the support. By admitting oxygen and moisture, the crack prompts these bacteria to secrete limestone, effectively sealing it naturally. If perfected and widely adopted, such biointegrated material technology could have an enormous impact: a full 5 percent of human-generated carbon emissions result from the manufacture of concrete, so even a marginal increase in the material's service life would amount to a breakthrough. It is precisely this type of research, led by a biologist focused on making civil engineering more ecologically sound through integration with a living process, that heralds a new approach to designing with biology.

For much of history, performance and quality were measured by the degree to which a designed material, object, or structure addressed a set of needs only once it was completed and handed off to the user. This primacy and narrow definition of function is no longer valid. In the 21st century it is being replaced by a new, more sophisticated understanding of factors, such as the impact of carbon emissions, product life cycle, and resource scarcity. In addition, new dimensions of function have become increasingly important, such as an object's ability to restore a sense of human connectivity, enable new forms of interaction, or make critical observations about the future trajectory of technologies and behaviors. As a result, as this examination of concrete illustrates, the performance of a design has come to be judged by a much larger set of criteria.

THE PROMISES AND PERILS OF PARADIGM SHIFT

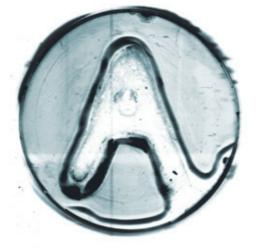
'If we were incapable of handling nature as we found it without causing lasting damage, why would we handle its manipulation any better?' 22

Angeli Sachs, Curator, Museum of Design, Zurich

The demand to design differently-to bring production and construction into a more integrated relationship with natural processes—is growing and will

accelerate collaborations between designers and biologists. This phenomenon is being encouraged by educators like Maria Aiolova, organizer of the One Lab: Alberto T. Estévez, who heads the program in genetic-biodigital architecture at the International University of Catalonia; and David Benjamin, who introduces architecture students at Columbia University to the emerging field of synthetic biology. Simultaneously, regulatory action to combat climate change by enforcing ecological performance standards and preserving what remains of natural resources gains ground, albeit slowly. Promising advances in synthetic biology and the availability of tools for genetic engineering also multiply the possible benefits of harnessing nature, much like HTML standards helped lay the groundwork for the web.

Beyond stylistic consideration or symbolic greatest urgency and potential for positive impact, propelled by societal forces and new research. A major difference between a proposal like Le Corbusier's The Radiant City (1935) and Magnus Larsson's 'Dune' (2008) is that the latter is a response to a new conception of necessity. Lewis Mumford. criticizing Le Corbusier, wrote: '[his] skyscrapers had no reason for existence apart from the fact that they had become technological possibilities.²³ In contrast, Larsson's proposal both addresses and harnesses elements of nature in a struggle more consequential than those that Le Corbusier pondered, his declarations of 'architecture or revolution' notwithstanding.²⁴ The 20th century did



not demand as dramatic a transformation as that which the 21st century appears to require. Building with bacteria and other organisms is simultaneously becoming a technological possibility and a necessity.

An analysis of the history of technology and design rightly prompts skepticism about the embrace of new design that uses living matter, regardless of how extreme the conditions of climate change or other pressures might become. Evidence strongly suggests that designers could misuse the new powers they are obtaining with the help of biology. Designers and architects are still people bound to their cultural



ABOVE

LEFT

By harnessing bacteria to form rigid structures from a mixture of sand and nutrients, Magnus Larsson's project Dune proposes the formation of habitable oases in the desert that will also help to protect endangered arable soil.

Resembling the first digitally created typeface, Digi-Grotesk S, Symbiosis utilizes bacterial cultures in petri dishes to shape letters, with variations created by elements in the growing environment (page 142).



ABOVE

A dark future may await a world awash in biological innovation. In the fictional narrative of E.Chromi (page 142), a Dutch terrorist organization (Orange Liberation Front) is compelled to threaten the world's biologically generated and patented colors with antibiotics.



ABOVE

According to Synthetic Kingdom (page 168), unintended yet horrifying possibilities could result from biological alterations set loose upon the environment, such as lungs within a smoker that are crystallized by carbon monoxide biosensors.

biases and personal frailties. Aspects of inherited, that are mechanized and digitized today, we can dysfunctional impulses, such as neo-colonialism, a expect a host of benefits and burdens. The spread of rush to change for its own sake, myopic pursuit of biodesign promises to be much like mechanization profit, and media-savvy theatricality out of proportion in the 20th century, as described by historians such with practical potential, will persist as design develops as Sigfried Giedion in Mechanization Takes Command new intersections with the life sciences. Designers and [1948]: upending accepted practices, extinguishing artists are also responding to these looming dangers traditions, attenuating natural beauties, and and have created numerous objects and narratives shaping an alien way of life. How we manage this to articulate dark potential futures that we may change is yet to be observed, but Giedion struck a unwittingly bring into being. Alexandra Daisy Ginsberg prescient, cautionary note when examining how has envisioned such futures in critical projects like mechanization had infiltrated agriculture and the 'E.Chromi' (page 167) and 'The Synthetic Kingdom' raising of livestock: 'A new outlook must prevail (page 168), and—disturbingly—has found them if nature is to be mastered rather than degraded. frequently misinterpreted as literal, earnest proposals The utmost caution is imperative. This calls for an for new technologies. One goal of this book is to incite attitude turning radically away from the idolatry discussion and careful consideration of the potential of production.²⁵ As vast, unsustainably managed unintended consequences of biodesign, something agribusinesses attest, his vision was accurate. that is too often overlooked in the breathless optimism Fixation on economic growth through unfettered that characterizes discussion of this field today. markets may be our undoing: disaster looms if new Should biodesign be the next design paradigm, biological inventions simply accelerate the current as foreshadowed throughout this book, in which cycles of environmentally destructive design and biological and biomimetic processes replace those building in the relentless pursuit of short-term gains.

NOTES

Salvador Dalí, The Unspeakable Confessions of Salvador Dalí (New York: HarperCollins, 1981) p. 230.

Using recombinant DNA to alter Escherichia coli bacteria to create human insulin. the first synthetic insulin was produced and distributed by Genetech in 1978.

J. Craig Venter et al., 'Creation of a bacterial cell controlled by a chemically synthesized genome' Science, July 2, 2010: 329 (5987), 52-56.

David Benjamin, 'Bio fever' Domus, published online on March 30, 2011 (http://www domusweb.it/en/on-ed/bio-fever/

Andrew Carnegie, The Empire of Business (New York: Doubleday, Page & Co., 1902) (see especially 'Steel Manufacture in the United States in the Nineteenth Century' pp. 229-242].

As measured by the number of transistors fitting onto an integrated circuit.

Corinne Le Quere, Michael R. Raupach, Josep G. Canadell, and Gregg Marland 'Trends in the sources and sinks of carbon dioxide' Nature Geoscience November 17, 2009-2(12) 831-836

Rob Carlson, Biology Is Technology: The Promise, Peril, and New Business of Engineering Life (Cambridge: Harvard University Press, 2010] pp. 63-79.

This measure includes pharmaceuticals industrial applications and genetically modified crops; ibid pp. 150-178.

10

As quoted in 'Eco-designs on future cities' BBC News, June 14, 2005 (http://news. bbc.co.uk/1/hi/sci/tech/4682011.stm].

See R. Buckminster Fuller and Kiyoshi Kuromiya, Critical Path 2nd edn (New York: St. Martin's Griffin, 1982); Rachel Carson, Silent Spring (Boston: Houghton Mifflin, 1962); Victor Papanek, Design for the Real World: Human Ecology and Social Change (New York: Pantheon Books, 1971).

12

R.A. Frosch and N.E Gallopoulos, 'Strategies for manufacturing' Scientific American, 1989; 261(3) 144-152.

13

Alex Driver, Carlos Peralta, and James Moultrie. 'Exploring how industrial designers can contribute to scientific research' International Journal of Design, April 30, 2011: 5(1) 17-28.

14

Interview with the author, January 18, 2010.

15

William MacDonald, The Architecture of the Roman Empire Vol. 1 (New Haven-Yale University Press, 1982) pp. 18-22.

16

Sigfried Giedion, Building in France, Building in Iron, Building in Ferroconcrete, ed. Sokratis Georgiadis (Santa Monica: Getty Center, 1995) pp. 150-151.

17

Patricia Cusack, Early Reinforced Concrete, ed. Frank Newby (Surrey: Ashgate Publishing, 2001) p. 82.

Masterworks, such as those of Filippo Brunelleschi in the 14th and 15th centuries, were exceptional examples of engineering achievement that rivaled those of the Roman Empire, without the benefit of concrete.

Thomas Friedman, Hot, Flat, and Crowded (New York: Farrar, Straus and Giroux, 2008) pp. 53-76.

20

Anthony J. McMichael and Keith B. G. Dear 'Climate change: Heat, health, and longer horizons' Proceedings of the National Academy of Sciences, May 25, 2010; 107(21) 9483-9484.

Henk Jonkers et al., 'Application of bacteria as self-healing agent for the development of sustainable concrete' Ecological Engineering, 2010: 36, 230-235.

Angeli Sachs, 'Paradise lost? Contemporary strategies of nature design' Nature Design (Zurich: Museum für Gestaltung Zürich, 2007) p. 273.

Lewis Mumford, 'Yesterday's city of tomorrow' The Lewis Mumford Reader (New York: Pantheon, 1986) p. 212.

24

The more complete quote is 'Architecture or revolution. Revolution can be avoided.' Le Corbusier. The Radiant City (New York: Orion Press, 1933, republished 1964) p. 289.

25

Sigfried Giedion, Mechanization Takes Command (New York: Oxford University Press, 1948) p. 256.

ROOT BRIDGES OF MEGHALAYA

Living constructions that last for centuries.

Rubber tree (Ficus elastica), betel nut palm (Areca catechu).

Numerous designers, Khasi tribespeople, within present-day India

IN PRODUCTION

The northeastern Indian state of Meghalaya includes some of the wettest places on the planet, with up to 1,200 cm (470 in.) of rain annually. In the Khasi and Jaintia hills, the water creates numerous swiftflowing rivers that are dangerous to cross and require in the 1500s). One example, partly named after the bridges to afford basic mobility to the local people. In a predominately agrarian economy made up of tribes that have lived in the area for centuries, a natural and effective solution has been developed: bridges grown from the roots of rubber trees.


Without the need for specialized training and equipment that other types of bioengineering require, the Root Bridges of Meghalaya are coaxed from the natural, albeit slow, growth of Ficus elastica-a rubber tree within the banyan group of figs. These trees thrive on the slopes of hills and have strong rooting systems. The growth of their many secondary roots, which would normally fan out in all directions, can be guided using a betel nut trunk that has been sliced down the middle and then hollowed out into a half-cylinder. Placed across a river, these trunks ensure that the thin, tender roots grow straight and eventually reach the opposite bank, where locals encourage them to take hold in the soil. Given enough time and repeated with several trees in each part of the river, this process ensures that sturdy, everevolving living structures are created, the form of which adjusts over time and is never fully complete.


Some of these root bridges, which take approximately 15 years to become functional, are more than 30 m (100 ft) long. The stresses of use and weather can strengthen them over time, allowing them to last for hundreds of years. Although precise dating is difficult, it is widely accepted that many are in excess of 500 years old (the practice is thought to have begun river that it spans, is known as the Umshiang Double-Decker Root Bridge and is a remarkable testament to the engineering possibilities of living structures.

Sadly, many of the region's rivers have in recent years been poisoned by the runoff from nearby illegal mines. If the disruption to local ecosystems continues unabated, these ingenious works of design that are engineered to live indefinitely will shrivel and die.

OPPOSITE

Over time, bridges are shaped from the roots of several trees. These natural structures are capable of lasting for hundreds of years.





FAB TREE HAB

Can we draw on ancient methods of construction to create homes that truly work with, rather than against, nature?

Computer numerical controlled produced scaffolds, a variety of native trees.

Mitchell Joachim (American) / Lara Greden (American) / Javier Arbona (American)—Massachusetts Institute of Technology, Cambridge, USA

CONCEPT

This concept suggests an alternative to the sterile, stand-alone homes that are at odds with their immediate environment. It offers a method for growing residential accommodation from native trees that remain living and integrated with the ecosystem. Here, a growing structure is grafted into shape with prefabricated computer numerical controlled reusable scaffolds. Depending on the weather conditions and location, it should take approximately seven years to grow.

The creation of **Fab Tree Hab** relies heavily on 'pleaching', the ancient process of tree shaping in which tree branches are woven together so that as they continue to grow they form archways, lattices, or screens. The trunks of inosculating (self-grafting) trees, such as elm, oak, and dogwood, form the load-bearing elements, while the branches provide a continuous crisscross frame for the walls and roof. Interlaced throughout the exterior is a dense protective layer of vines, which is interspersed with soil pockets that support growing plants.

During the slow process of construction, the trees and plants are allowed to grow over a computer-designed removable plywood frame. Once the living elements are interconnected and stable, the wood is removed and can be reused. Research at the Massachusetts Institute of Technology, where the designers undertook their studies, has explored the potential of woody plants that grow quickly and develop an interwoven root system that is soft enough to 'train' over a scaffold but then hardens to be very durable. The inside walls would be made from conventional clay and plaster. Technical demonstration and innovation

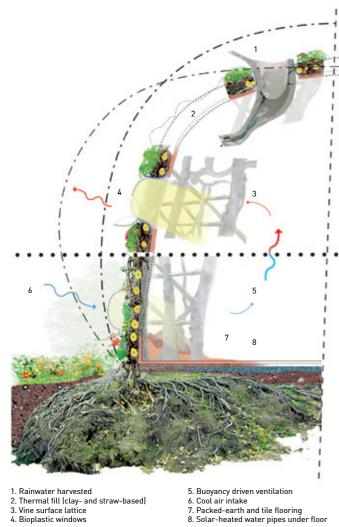
is still required for some components—principally the bioplastic windows that can adapt to growth of the house, and the management of nutrient flows across the walls to ensure that the interior remains dry and free from insects. The time required for it to be habitable is approximately 5 years—far longer than for a more 'traditional' construction, but its health and longevity should be far greater. Above all, the 'growth' of such a home should be achievable for a minimal price, requiring little labor or fabricated materials. The realization of these structures will begin as an experiment but thereafter it is envisioned that the concept of renewal will take on a new architectural form—one of interdependency between nature and people.

OPPOSITE

By directing their growth, trees and woody plants can be integrated into built structures. This slow construction method creates living architecture integrated with—and enhancing the environment.



CHAPTER 1



1. Rainwater harvested 2. Thermal fill (clay- and straw-based) 3. Vine surface lattice 4. Bioplastic windows

ABOVE

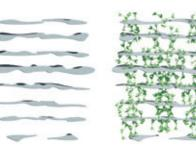
Energy and nutrient flows are connected with the natural cycles of the surrounding ecosystem, thereby harnessing both cool air and rainwater.



79

ABOVE / BELOW / OPPOSITE

After the structure is grafted into shape a variety of plants fill in the gaps in the façade, encouraged by the use of perforated scaffolding through which stems and leaves can intertwine.





BELOW

A living structure is slowly grafted into shape with the help of prefabricated and reusable scaffolding. Organic processes and time together become the essential construction materials. Depending on the climate, it takes about 5 years of guided tree growth before the house is functional.





RIGHT

The interdependency between architecture and the environment that underpins this home is an incentive to preserve clean air, water, and soil.



DUNE

Could microorganisms help to build the equivalent of the Great Wall of China across the Sahara to prevent the spread of the desert?

Sand, bacteria (Sporosarcina pasteurii), water, urea, calcium chloride.

Magnus Larsson (Swedish)—Architectural Association, London, UK / Magnus Larsson Studio, London, UK

CONCEPT

This architect envisions building structures out of sand in the Sahara and forming a 6,000 km (3728 mile) barrier to protect against the spread of the desert. This speculative, audacious plan would harness the ability of a particular bacterium to perform construction by naturally converting dunes into sandstone (based on work by Jason De Jong's team at the Soil Interactions Laboratory, University of California, Davis). During the process, the stone would be shaped to collect moisture, protect trees, and shelter thousands of people at relatively little cost.

The urgency of the problem that this project attempts to address cannot be overstated. A United Nations study (Adeel et al., 2007) concludes that 'Desertification has emerged as an environmental crisis of global proportions, currently affecting an estimated 100 to 200 million people, and threatening the lives and livelihoods of a much larger number." The displacement of communities that is often generated by the spread of the desert regularly aggravates political instability in several of the affected countries, such as Sudan, Chad, and Nigeria.

Dune was inspired by the ongoing project in the same area to plant trees and vegetation across a dozen countries in the region, the goal of which is to protect the Sahel Belt—a stretch of dry savanna just south of the desert. Funds for this Great Green Wall are still being raised, but there has been progress in Senegal, where some 500 km (311 miles) of trees have been planted.

Bacteria, water, urea, and calcium chloride would be injected into the sandscape and wouldvia a process called microbial-induced calcite precipitation-produce calcite, a natural cement, that would cause the sand to solidify within 24 hours. By choosing where to apply the microorganism, the architect would have a degree of control over the process, but the final form would be heavily influenced by the environment. While the principal aim would be to produce a barrier against sand moved by the wind, the structure's formation would be augmented by wind action. Thus the design elegantly harnesses the energy embodied in the problem to propose its solution.





desert, threatening settlements and arable land, are exploited in biological construction.

CHAPTER 1



A dune cross-section with rigid chambers where precious moisture and soil might be preserved.



BOVE	


The shape of the structure here is shown in a tafoni pattern—characteristic of rock that has been eroded by wind or moisture for many years.





ABOVE

Resisting the spread of the desert becomes ever more difficult and yet important as the climate warms. The vast savanna of the Sahel Belt is one of many areas that are currently under threat.



88,89

Microbially induced cementation is a natural process that can be observed in swamps and lakes. It is not harmful to humans and will cease once available nutrients have been depleted.

ABOVE

64

87



ABOVE

0

The architect's proposal stemmed from an examination of extreme environments, such as desert, ocean, and tundra, where traditional approaches to building are simply unfeasible.

BIOBRICK

Can the humble brick be turned from an environmental menace into the building block of a more sustainable future?

Sand aggregate, bacteria (Sporosarcina pasteurii).

Ginger Krieg Dosier (American)—American University of Sharjah, United Arab Emirates / Vergelabs


PROTOTYPE



ABOVE A comparison of a microbially formed BioBrick

BELOW

A prototype of a full-scale 3D printer that precisely deposits bacteria, urea, and calcium ions onto a bed of sand in successive layers.







ABOVE / RIGHT 112, 113 Some 75 percent of brick production worldwide takes place in India. China, and Pakistan, where energy-intensive, traditional methods dominate. In contrast, the reactions involved in forming the BioBrick can occur at room temperature.

ABOVE

A scanning electron microscope image of bacterially cemented aggregate. With increasing magnification, the rhombohedral geometry of the calcite is revealed. Bacterial 'fossils' appear within the cement as rod-shaped voids.





ABOVE 114, 115, 115

Sections of Leptastrea transversa coral, taken from a vernacular fort wall in Sharjah in the United Arab Emirates, revealing patterns of natural calcium carbonate formation.

component that has endured for thousands of years, relatively unchanged. Its inherent simplicity-it demands few skills, materials, or technologies, is durable, and is sized to fit the human hand—can be much admired. But while its form and function have been mastered, its standard method of production requires reform: intense heat energy, usually applied in kilns that burn coal, with a requirement for large quantities of agricultural soil, leaves a significant ecological footprint. who are motivated to harness it for human ends.

In contrast, the **BioBrick** utilizes a natural process found in common bacteria to fuse sand particles and thereby create a rigid shape with strength and durability comparable to those of conventional bricks. Here, the architect combines the microorganisms with sand and a solution of calcium chloride and urea to initiate microbial-induced calcite precipitation (MICP), whereby the bacteria glue the grains of the sand together to form stone.

The brick is a ubiquitous and effective construction

As with all life processes, this one is sensitive to environmental conditions and doesn't yet align with the demanding pace of industry. Factors such as temperature, density of nutrients, and pH levels must all be maintained within particular ranges for it to work, and it can take a full week to form a single brick, instead of the usual two days.

Another challenge of biologically grown bricks is their toxic by-product: ammonia. Production on a large scale would require supplementary processes to contend with this potentially dangerous gas. While


this represents a considerable obstacle, alternatives to traditional brick making are sorely needed. The sheer scale of world production is daunting: more than 1.23 trillion bricks are made every year, many in developing countries and at great ecological expensethey produce more pollution than the world's airplanes during the same period. So alternatives must be explored as resource depletion accelerates. In nature, MICP has been slowly creating rock formations on earth for billions of years and has only recently captured the interest of scientists and engineers


(left) and a standard concrete brick (right).

CHAPTER 2










79



for the home, aimed at creating an ecosystem capable of filtering, processing, and recycling sewage, effluent, garbage, and wastewater.

152 RIGHT





MICROBIAL HOME

With bio-digestion at its center, can the home become more self-sufficient and less wasteful of natural resources?

bacteria.

the Netherlands

Microbial Home is a concept that comprises several integrated appliances that heat, refrigerate, and generate food, as well as digest waste products. The units are designed to work in a cyclical way that resembles an ecosystem, the aim being to maximize the use of the mass and embodied energy that normally moves through our domestic spaces. The designers adopt a view of the home as a biological machine for filtering, processing, and recycling what we conventionally view as waste.

The Methane Bio-digester is central to the idea. Embedded in a kitchen island that includes a chopping surface, a waste grinder, and a gas cooking range, it generates methane from the work of bacteria digesting organic matter in the waste-disposal unit. heating components in other parts of the system.

The **Larder** is a combined dining-room table and food storage unit. Terracotta boxes set into the table's center are warmed by the hot water pipes from the bio-digester and are of varying thicknesses and volumes to provide a range of temperatures.

The Paternoster is a device for 'up-cycling' plastics (provided they are free from toxic chemicals). They are ground into small pieces that can be digested naturally by fungi, which can, in turn, be harvested and eaten. The mushrooms grow in a removable wheel-shaped holder for easy access.

The Bio-light is an array of glass cells that can be hung or wall mounted and are connected via silicon tubes to a food reservoir at the base.

Mixed media, including wood, ceramics, methane digester, various

Jack Mama (British), Clive van Heerdan (British, born South Africa)—Philips Design, Eindhoven,

PROTOTYPES

Illumination is provided either by bioluminescent bacteria-maintained by methane from the bio-digester—or by chemically charged liquid florescent proteins. Both methods produce light at low temperatures, as opposed to incandescence, which involves significant heat waste.

The Urban Beehive is designed to allow domestic beekeeping. It can be installed in an exterior wall, with the outside portion fitted with an opening that allows the bees to enter and exit. On the inside, contained in a glass vessel, is a chamber that can be viewed, similar to an ant farm, from inside the home. The insects find a preexisting honeycomb structure on which they can begin to build their wax cells, while the interior glass permits the entry of orange light, The gas powers the range, as well as lights and water- which they need to see. The device includes a system for pacifying the occupants with smoke in order to facilitate harvesting of the honey from the inside.

The concept of the Filtering Squatting Toilet recognizes waste as a necessary component of a domestic ecosystem and highlights the essential shift from utility-dependent sanitation to regenerative, localized solutions. An array of charcoal, sand, and ceramic filters diverts solids to the bio-digester and generates graywater for other uses. It aims to show the energy value of human waste and raise awareness about wasting water—the flush mechanism is based on the one liter flush toilet technique developed by the Sulabh Foundation in India.



RIGHT

Containing charcoal, sand, and ceramic filters, the Filtering Squatting Toilet draws out nutrients that can be used to cultivate plants, thereby highlighting the value of what we consider waste.

154

155





ABOVE / BELOW 156, 157, 158 The Larder uses energy from the Bio-digester to alter the temperature of its food-storage boxes.



RIGHT

Mounted on a window and open to the outside, the **Urban Beehive** offers an updated version of the ant farm concept. Viewers from indoors can watch bees construct and maintain their hive.

ECOLOGICAL OBJECT ENGINEERING

CHAPTER 2





ABOVE

159

The **Bio-digester** is a kitchen waste-disposal system. It houses bacteria that consume unwanted organic matter and produce methane to power the cooking range and water heater.



Named after the old passenger lift system that moved people in a looping conveyor, this handpowered appliance—the **Paternoster**—breaks down certain plastics so that they can be digested by fungi that, in turn, can be harvested and eaten.

RIGHT

Detail of the internal grinding mechanism of the **Paternoster**. Plastics must be free from toxic inks and finishes to safely grow mushrooms.







CHAPTER 2

ABOVE / LEFT

162,163

The **Bio-light** comprises glass chambers filled with either bioluminescent bacteria and nutrients or the enzymes and proteins needed to sustain illumination, which works at lower temperatures than those required for incandescent lighting.

SYMBIOSIS

Living letters that grow, change color, and eventually die. Could this herald a future of living, dynamic graphic design?

Bacteria (Escherichia coli), paper, growth media, petri dishes.

Jelte van Abbema (Dutch)—Lab van Abbema, Eindhoven, the Netherlands / Department of Microbiology, University of Wageningen, the Netherlands

PROTOTYPE

This experimental project responds to the vast resource consumption and pollution generated by printed media. Going beyond the adoption of alternatives such as soy ink or natural pigments to alleviate the impact of media waste, **Symbiosis** takes a radical approach, utilizing bacteria to grow letters in petri dishes. In these experiments, the cultures —living on growth media configured with nutrients to guide their development—multiplied, changing form and color over time, before ultimately dying.

In the larger, poster box format, he appropriated a piece of public space that usually features an advertisement and transformed it into a giant petri dish, the temperature and moisture levels of which could be adjusted to achieve an optimal outcome.

To control growth so that it would generate legible type, he experimented with techniques adopted from the history of print—from screen-printing to moveable type using authentic wood-cut lettering and this resulted in familiar character shapes and proportions. In essence he created what might be called the first living typeface, which constantly shifts in response to changes in the environment.

The designer studied in the Department of Microbiology at the University of Wageningen to learn how to go about this work safely and effectively.



ABOVE 239 Images of bacteria spread and coaxed into growing in the form of familiar letters within petri dishes.

OPPOSITE

A poster box repurposed as a growth medium for biologically rendered letters. The characters develop in form and color, eventually dying and decomposing as the nutrients are depleted.




CHAPTER 3









ABOVE	241, 242, 243, 244
Letters and symbols grown ir	n the lab studio.

CHAPTER 3




ABOVE

245, 246, 247, 248

The artist combined traditional printing, movable type, and screen-printing techniques in his exploration of using biology to generate form.





The genetically modified 'Edunia' plant exhibited at the Weisman Art Museum, Minneapolis.





ABOVE 328 The flower of the 'Edunia' plant with the artist's DNA expressed in the red veins of the petals.

NATURAL HISTORY OF THE ENIGMA

Gene manipulation offers an entirely new and expansive medium to artists.

Petunia DNA, artist's DNA, soil, water.

Eduardo Kac (American, born Brazil)—Studio Eduardo Kac, Chicago, USA





ABOVE

From the top: the transgenic plant exhibited at the Factoría art gallery, Santiago de Compostela and the Weisman Art Museum, Minneapolis.

329, 330

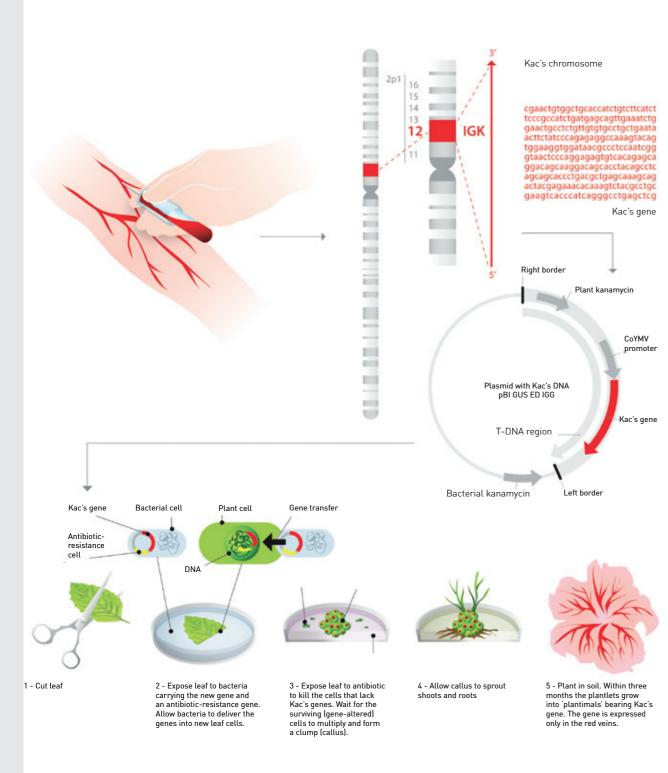
Transgenic art is a nascent discipline in which portions of genetic code are added to and expressed by a host organism. Natural History of the Enigma involves a range of items that include a new life form—a genetically engineered flower that is a hybrid of the artist and a petunia. The result, 'Edunia', was developed through the application of molecular biology and so is not found in nature. The alien, human gene that the plant contains was isolated and sequenced from a sample of blood. It produces an immunoglobulin, a protein that functions as an antibody and is used by the immune system to identify and neutralize foreign antigens (antibody generators that trigger an immune response). The gene produces a protein that makes the veins of the flower's petals red, creating a living image of human blood within a flower. The creation of this novel organism, which entailed using a virus promoter to insert the gene precisely, was overseen by Professor Olszewski in the Department of Plant Biology at the University of Minnesota. In anticipation that Edunia would be distributed and planted outside of galleries and museums, the artist created limited edition seed packs. Embedded magnets keep them closed while visitors are invited to open and examine them like books. The project includes several watercolors, photographs, and lithographs. All of the blooms featured are genetically identical clones, yet they look quite different, supporting the view that all life, no matter


how similar genetically, is fundamentally unique.

RIGHT The artist watering his own genetic offspring.

COMPLETED

This work suggests a broad scope of artistic opportunities offered by newly accessible techniques for synthesizing and working with genes. A couple of decades ago such endeavours would have required thousands of dollars in funding, but today only about one-tenth of the financial outlay is necessary.





ABOVE	332
Edunia Seed Pack Studies I–VI on d	lisplay in the
Factoría art gallery, Santiago de Co	mnostela

⊦actoria art gallery, Santiago de Compostela.





OPPOSITE 331 Diagram showing how the artist's DNA becomes part of the plant and is expressed in its flowers.





ABOVE

333

Handmade paper objects with 'Edunia' seeds and magnets formed part of the installations.

The symbiotic relationship between humans and the trillions of microorganisms we host inspires a thought-provoking portrait.

Perspex, lighting, 9000 petri dishes, photographs of various bacteria.

Julia Lohmann (German); commissioned by the Wellcome Trust

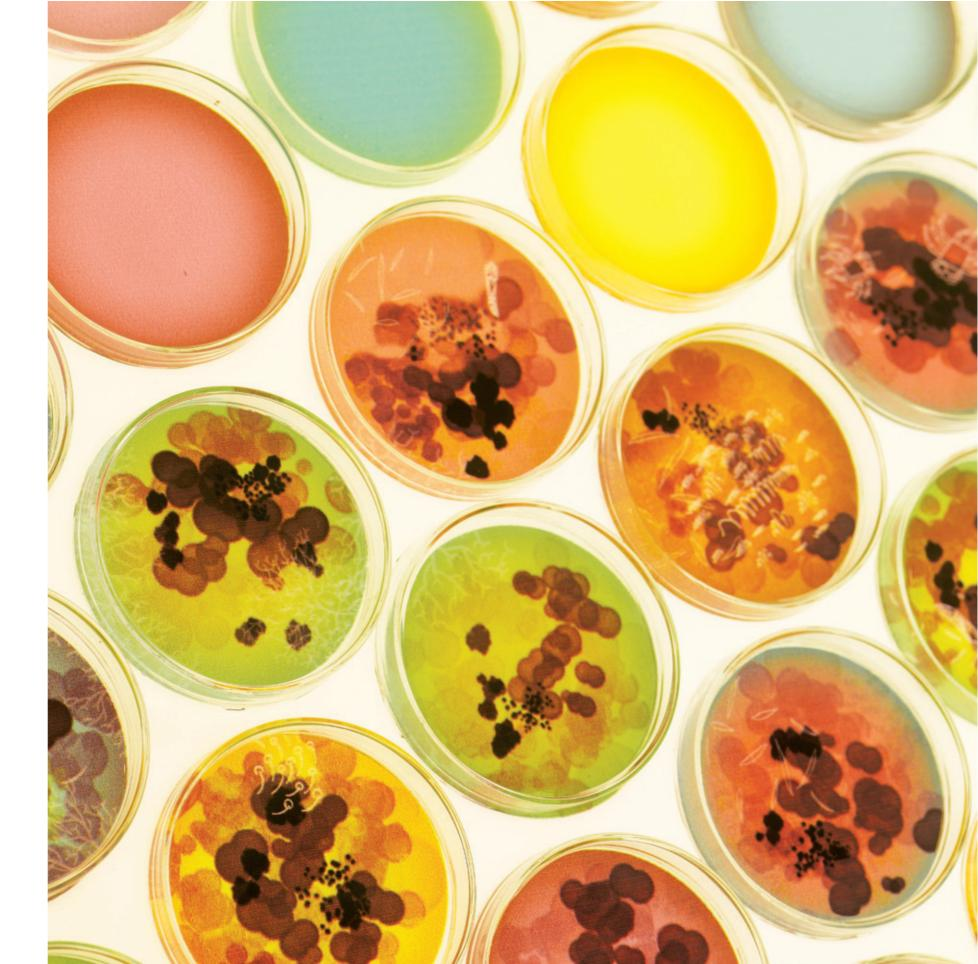
COMPLETED


This project was inspired by the universe of unseen organisms that inhabit our bodies. The artist, with the help of microbiologist Michael Wilson, produced a pair of dramatic pixelated images of two reclining nude women. Each 'pixel' was represented by a petri dish containing a photograph of a culture of bacteria—all species that are commonly found in or on the human body. The positioning of each dish within the artwork corresponded to the part of the body in which its inhabitants are usually found. The choice of the female form reflects centuries of art history, as well as the fact that women generally support a greater variety of microorganisms than men.


Underlying **Co-existence** is the recent widespread realization that the human body is essentially a hybrid of human and bacterial cells. We are made up of trillions of cells, of which around 10 percent are human and the rest are of other origin—mostly bacteria that inhabit the gut. We host all this company for our own benefit: critical functions such as digestion and maintaining the immune system rely on symbiotic relationships with other organisms. In other words, we are complex ecosystems in miniature—a blend of human and non-human life working together.

OPPOSITE

Petri dishes containing bacteria and other tiny microorganisms that reside on and within our body. These microscopic guests, many of which have adapted to live with us symbiotically, outnumber our own cells by at least ten to one.







371

Some nine thousand petri dishes, each housing samples of microorganisms from the human body, were dyed and used to represent individual pixels in an image of a reclining nude figure.

LEFT

370

The placement of each dish relates to the origin of those microorganisms on on or in the body.

ORDERING INFORMATION

INDIVIDUAL ORDERS

MoMA publications can be purchased by individual customers in several ways.

MoMA Online www.MoMAStore.org

MoMA Mail Order Tel. (toll-free): 800 447 6662 Fax: 212 333 1127

MoMA Stores MoMA Stores stock a selection of MoMA titles that may vary by location.

The MoMA Design and Book Store 11 West 53 Street, New York, NY 10019 Tel.: 212 708 9400

The MoMA Design Store, SoHo 81 Spring Street, New York, NY 10012 Tel.: 646 613 1367

MoMA Books The Museum of Modern Art, 2nd Floor

Independent, chain, and online bookstores offer MoMA titles worldwide. Contact your favorite bookstore to inquire about new and recent MoMA titles. If the title you are seeking is unavailable, please inform your bookstore that MoMA titles can be ordered from our trade distributors.

TRADE ORDERS

Bookstores, book distributors, and libraries

Most MoMA publications are distributed in the United States and Canada by ARTBOOK | D.A.P. and outside the United States and Canada by Thames & Hudson, Ltd.

Please direct all orders, invoice questions, and title, price, and availability inquiries to:

ARTBOOK I D.A.P. 155 Sixth Avenue, 2nd Floor New York, NY 10013-1507 Tel.: 800 338 2665 www.artbook.com

Thames & Hudson Distributors, Ltd. Littlehampton Book Services Faraday Close, Durnington, Worthing West Sussex, BN13 2RB Tel.: +44 (0) 1903 828501 www.thamesandhudson.co.uk